

PALIM JUMEIRAH

Design Guidelines

Villa Design Control and Modification Submission Procedures

NAKHEEL

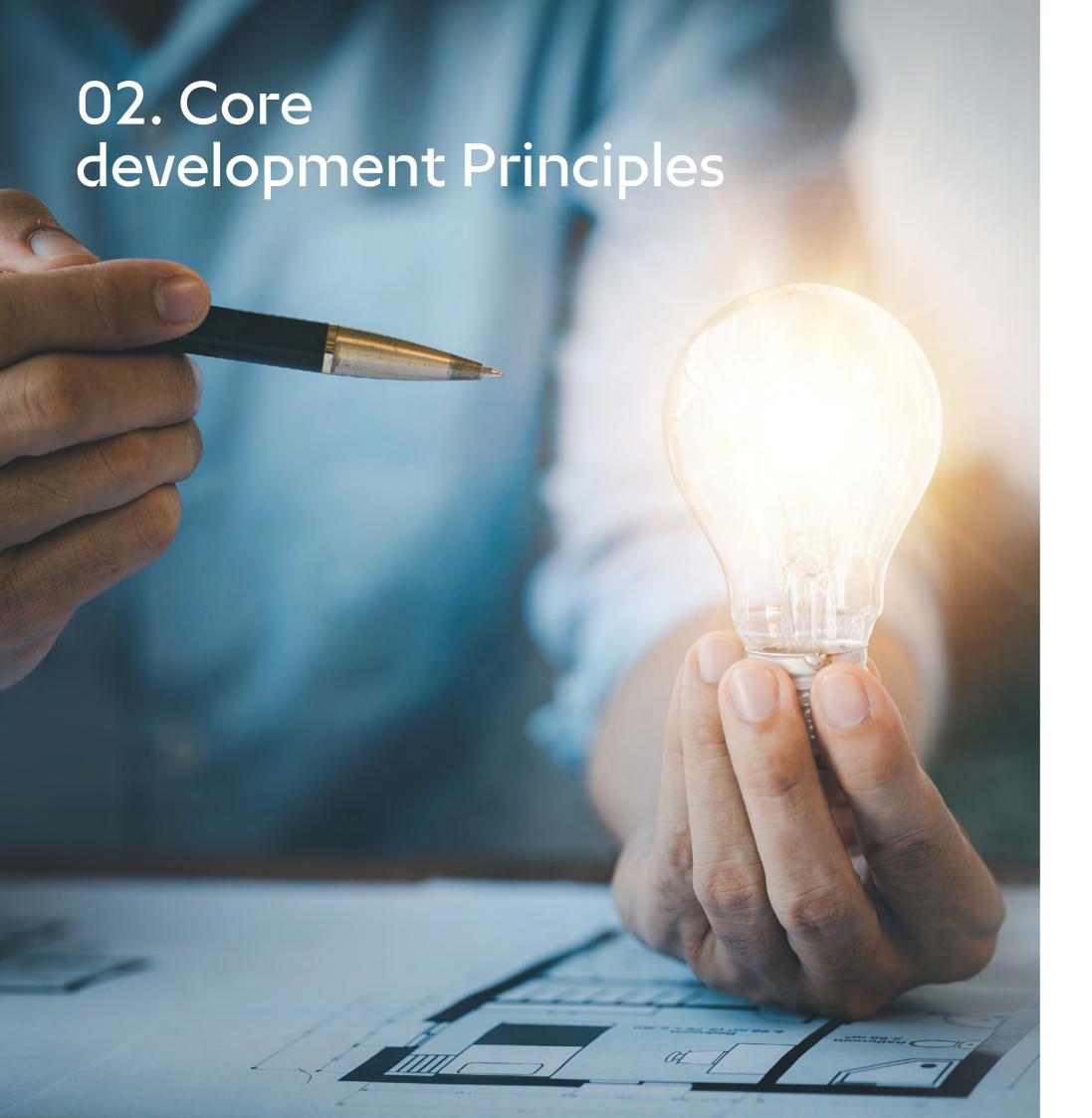


01. Introduction

The iconic Palm Jumeirah is one of Dubai's most sought-after residential addresses. In order to maintain and enhance overall community appearance, it is important that the design of every home remains consistent throughout the project, in line with the community's architectural and landscaping standards.

The Design Guidelines is intended to assist property owners, consultants and contractors, in ensuring design continuity when making modifications to their property and serve as a guide for preparing modification submissions for Nakheel's review and approval.





To ensure consistency with other villas in the community, the following development principles will be considered when reviewing any modification proposals submitted to Development Control and Planning Approvals (DCPA) for approval.



Protecting the design merits of the original building



Protecting the privacy of neighbours and community residents



Protecting infrastructure and services



Protecting the character and appearance of the streetscape



03. Types of applications

1. Modification to Existing Villa (MV)

Alterations to the internal walls and façade modifications that do not include extra built-up area.

2. Outdoor Works (OW)

Modifications to the landscape area, which includes but is not limited to, installation of pergolas, swimming pools, barbecue counters, car shades and water features, within plot limit.

3. Additional Built Up Area, consists of two stages:

Conditional Consent (CT):

A pre-approval step to confirm no load required by DEWA.

Villa Extension (EV):

Final approval for additional built-up area.

4. Villa status Report (VSR)

It is a free-of-charge online service that will allow property owners to check their property status against non-approved or non-compliant items. A clear and valid Villa Status Report is a prerequisite for resale NOC and villa extension applications. Property owners can apply for (VSR) using their username and password via Nakheel online services, under owner profile. Validity of VSR report is 30 calendar days from the date of issuance.

5. Retrospective Approval (RS)

Approvals for past extensions/Modifications constructed without prior approval. A Villa Status Report (VSR) shall be obtained prior to applying for this service.

6. Exceptional Approval (EX)

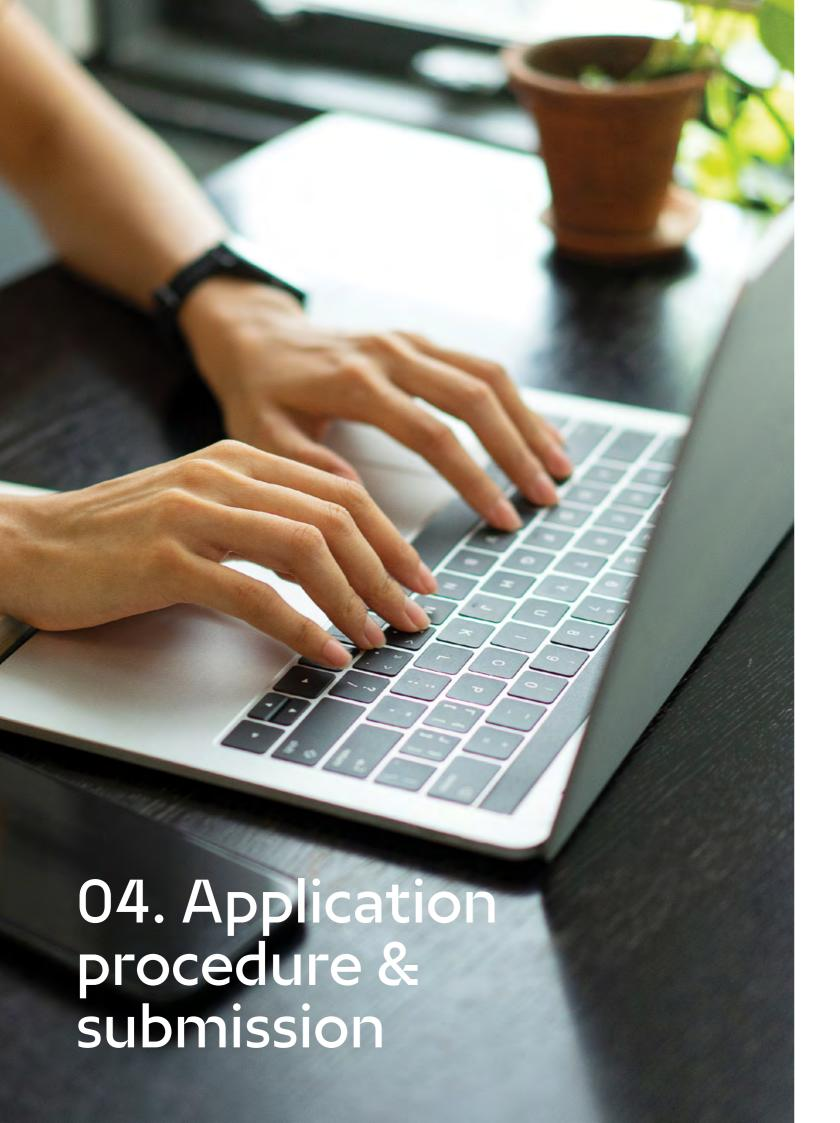
Proposals that are generally not in compliance with the guidelines but may be permitted if there would be no harm to neighbouring villas or the community, particularly in relation to the core development principles.

7. Revalidation Application (RV)

Extension of NOC validity for expired approvals (up to two revalidations as maximum).

8. Transfer of Approval (TO)

Changing the name of the owner, contractor or consultant on an NOC in case of transfer of ownership or if the owner decides to change the previously appointed consultant/contractor.



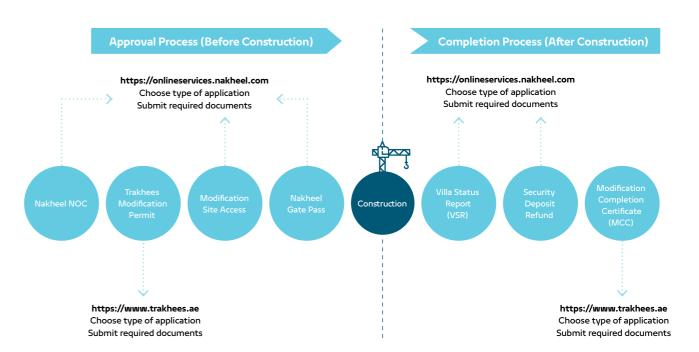
All types of applications can be submitted via Nakheel Online Services at https://onlineservices.nakheel.com


- Upon uploading the required documents and submitting the application online, a submission ticket number will be sent and can be used as reference for any queries related to the application.
- ► A notification email will be sent with the status of the application, such as:
 - Complete submissions: The application is registered and the NOC will be sent within three working days from the date of registration after paying the applicable fees
 - Incomplete submissions: The application is missing some items and will remain unregistered until the requested items are submitted. Failure to respond with the missing items within three working days will result in the application being returned and a new submission must be made.

 Returned submission: The applicant will be notified about the major missing items and a new fresh application must be submitted.

Upon receiving Nakheel's modification NOC, a modification permit shall be obtained from Trakhees, after which the contractor shall apply for Mobilization/Modification site access NOC. Contractor shall then obtain a gate pass from the security team to commence work on site.

Once work is completed, the villa owner is required to apply for a Villa Status Report (VSR) using Nakheel Online Services to obtain villa clearance. The VSR team will visit the site and verify that construction work is in line with the issued NOC and stamped drawings. Subsequently, the villa owner can apply for security deposit refund. Applicants shall then be able to apply for the Modification Completion Certificate (MCC) from Trakhees Civil Engineering Department.





05. Fee structure & payment

Administrative fees for proposed work (non-commenced work):	 An administrative fee of AED 1,000 + VAT/tax is applicable for villa modification (MV), outdoor work (OW) and Conditional Consent (CT) applications.
	 An administrative fee of AED 1,000 + VAT/tax is applicable for Revalidation (RV) and Transfer of Approval (TO) applications.
	 An administrative fee of AED 5,000 + VAT/tax per item is applicable for Exceptional Approval (EX).
	 A Non-Compliance fee of AED 2,000 + VAT/tax is applicable for villa modification (MV) and outdoor work (OW).
Non-Compliance fees for commenced work (completed work) in addition to the above administrative fees:	 A Non-Compliance fee of AED 10,000 + AED 1,000 monthly incremental charge until the non-compliance is rectified completely + VAT/tax is applicable for Villa Extensions.
	 A Non-Compliance fee of AED 10,000 + VAT/tax per item is applicable for Exceptional Approval (EX)

Payments may either be made online through Nakheel application system or in cash up to AED 40,000 (payments of more than AED 40,000 must be made through manager cheques) by visiting Nakheel Sales Centre. Plot extensions, where applicable, should be addressed to wecare@nakheel.com

Extra BUA rates should be addressed to planning.approvals@nakheel.com



06. Works allowed without NOCs

Some modifications and additions to villas may be permitted without No Objection Certificates (NOCs). However, security gate pass is required. This includes:

- 1. Repair and maintenance work as well as internal painting, done on a like-for-like basis, including:
- ► Internal paint/wallpaper and decoration work
- Planting and upstand planters
- Change of outdoor or indoor tiles/pavement at grade (elevating garden level is not permitted)
- Refurbishment of bathrooms, kitchens and alike without wall layout alterations
- Replacement and installation of cabinets, wardrobes, kitchen cabinets and furniture
- ▶ Plumbing work and other minor MEP maintenance
- Installation of minor mobile outdoor equipment such as portable barbecues, garden furniture, retractable shades, kennels, play equipment or side wooden gates without foundation.



07. Non-permitted modifications

The following list identifies development proposals that will not be permitted:

- Property sub-division either for separate letting or extended family use
- ► Non-residential uses
- Any proposal for an external staircase, external security screens or bars and shutters over windows and doors
- Signage, excluding construction signage as per Trakhees or lease/sales signage by real estate brokers with NOCs obtained at https://onlineservices.nakheel.com
- Excessive enlargement of existing windows and doors specifically at the front of the villa
- Creating new window openings or enlarging the existing window openings in building walls that overlook onto the neighbouring plot
- Glass reflection of façade or fence must not exceed a maximum of 15% for reflection of both heat and light
- ► Additional car access to the same villa to avoid disturbance to pedestrians' movement

- ► Telecommunication devices or external plant equipment that is visible from neighbouring plots and the public realm or causing visual and noise disturbance
- Any modifications or alterations to the common boundary wall such as addition of screens or increasing the height of the boundary wall.
- Work outside plot limits is strictly prohibited, including modifications/alterations to beach terraces and steps, depositing of furniture and play equipment.
- ► Raising the existing garden levels
- Any standalone enclosed structures
- ► Additional beach access/steps
- ► Tree planting:
 - Any planting work that endangers health or public safety is not permitted.
 - Trees with vigorous root growth such as Ficus or Damas species, are prohibited.
 - Property owners will be liable for any damage caused to neighbouring property by planting such species.



08. Modifications and additions that require NOCs

Please ensure that NOCs are obtained prior to executing the following modifications or additions:

1. Architectural Modifications

- Changing the interior layout of the villa by demolishing walls, staircases, or addition of new partitions.
- ► Removal of any existing architectural features.
- Straightening and/or enlargement of windows and doors

2. External Villa Painting

Villa owners can paint their villas subject to respecting the existing colour scheme, as listed below:

Wall	Detail
566	1141
565	565
118	4010Y10R
1132	3020Y40R
121	RAL 7037
1230	S4010Y10R
567	S4005Y20R
118	4020Y30R
-	2110
1109	-
1131	121
2086	S3020Y60R
White (Standard/Normal)	9910
-	1138
2111	118
	-
	1144

3. Landscape Modifications

Modifications within the garden area may be permitted, such as water features, swimming pools, sunken seating area and planting work, provided they meet the specific standards below.

Soft Landscaping

- ► All planting work must be done within the plot boundaries.
- Any planting work that endangers health or public safety is not permitted.
- Planting work must take into consideration the location of underground service corridors, utilities and manhole covers, and any planting that restricts access to infrastructure or would likely cause damage to them, will not be permitted.
- Contractors must undertake works in accordance with the Nakheel Landscape Management Regulation 01 (LMR01, Rev 3) as well as landscape design parameters, including plant species, not covered in this document.
- ▶ Planting of trees with vigorous root growth such as Conocarpus species (Ficus or Damas) is prohibited under Dubai Municipality guidelines as well as Nakheel's community rules and regulations. Property owners will be liable for any damage to the neighbouring property caused by these trees.

4. Shade Structure (car shades, pergolas and gazebos)


Proposals must comply with the following:

Car Shades

- The car shade should not exceed total area of 35 sq.m and 3.20m in height, fitting two parking spaces and shall be fully located within the plot limit.
- The car shade must be a flat cantilevered lightweight structure attached to the garage wall with no posts hindering the car's motion. Steel pipe membrane shade cantilever styles are not permitted.
- ► The car shade should match the design character and colour of the villa.

Shade Structures

- Pergolas and gazebos shall be non-enclosed, nonair conditioned, lightweight structure
- Permitted total shade structures is 20 sq. m. for non-extended plots
- ► The shade structure should not exceed 6% of the unbuilt plot area for extended plots
- Total height for flat roofed pergolas is 3.2m and additional 20% height is allowed for pitched roof gazebos to reach a maximum total height of 3.84m
- All shade structures shall maintain a minimum 1m setback from the plot limit






5. Swimming Pools and Jacuzzis

Swimming pools and jacuzzis can be built or installed ensuring compliance with the following:

- ► The proposed swimming pool shall maintain a minimum of 1m setback from plot limit to not affect the structural integrity of the villa and boundary wall.
- ► All pool equipment including the pump room, water tank, chiller and heater must be fully located underground.
- Diversion or discharge of ground water resulting from excavation works into the sewage and/or drainage network or directly into the common area in the Community is not allowed, and a letter of undertaking signed by the owner shall be provided accordingly.
- ► For extended plots, an infinity pool can be introduced, subject to being fully located within the plot boundaries and subject to Trakhees approval.



6. Fences and Gates

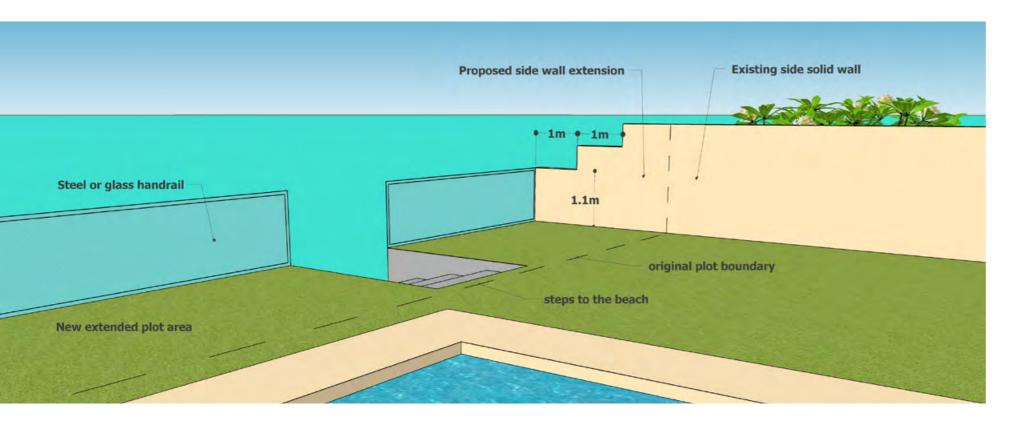
Front Side Fence

- ▶ Fencing should be generally lightweight in design
- ► Fencing should provide a minimum transparency of 60% and shall be dark brown or black in color
- ▶ Glass fencing may be acceptable provided that it is non-reflective
- ► Fencing can be erected along the plot boundary or incorporate land within the service corridor
- Fencing should not damage any services and must be designed in a way that allows for its quick removal should maintenance work be required to be carried out in the service corridor
- ► Fencing height should be no less than a minimum of 0.9m and no more than a maximum of 1.6m
- Fencing should not obstruct access from the pavement to the utility box

Rear Fence

The same principles apply to rear fencing, which should be located within the plot boundary and be no higher than 1.3m from the finished floor level. Pool fencing of the same height is encouraged.






Side Boundary Wall Extension (in case of plot extension only)

Upon the purchase of plot extension, an outdoor application to be submitted including details of side boundary walls extension to the new plot limit.

The extended boundary walls shall use the exact same finishes, width and height. Extended side boundary wall height to step down as per below sketch. Extended wall surface facing neighbour plot shall be painted same as existing boundary wall (if applicable).

- ▶ 1.1m high and between 0 and 1m distance from new beach boundary
- ▶ 1.5m high and between 1m and 2m distance from new beach boundary
- ▶ Must match existing boundary wall height after 2m distance from new boundary
- ► All heights shall be measured from existing backyard Finished Floor Level (FFL)




7. Stairs to the Beach

Owners may decide to keep the existing beach stairs with original design, material, and location. However, in case of any modification work to the existing stairs from the plot to the beach, the stairs shall be built entirely contained within the new plot boundaries.







09. Plot extensions

1. Permitted uses for extended plots

Extended plot areas may be used for the following:

- a. Swimming pools and jacuzzis: partially or fully located within the new extended areas
- b. Soft landscape: grass, shrubs and other allowed planting
- c. Hard landscape: all types of flooring such as stone, wood and marble etc.
- d. Water features: fountains and sculptures not higher than 1.1m
- e. Minor outdoor structures: built-in barbecue and/or counter tops (without roofs)

2. Non-permitted uses for extended plots

The extended area may not be allowed for the following:

- a. Enclosed and/or non-enclosed built-up area (detached from the villa structure)
- b. Extension of existing built-up areas (attached to the villa structure)
- c. Roofed shade structures (pergolas, barbecue, canopies, cabanas and gazebos)

3. Plot extension controls and regulations

- a. Structural columns and overhanging of any shade structures shall remain within the original plot boundaries
- Modification works shall not impact the structural integrity of the property and/or existing boundary walls
- c. New extended area level shall not be raised above the level of the existing backyard
- d. New retaining walls at the beach side should match finishes, heights and levels of existing terrace walls as per original villas beach terrace colour and material
- e. Allowable shade structure coverage for extended plots could be increased from a maximum of 20 sq. m. to a maximum of 6% of the uncovered plot area
- f. Allowable water feature area could be increased from a maximum of 2 sq. m. to a maximum of 1% of the uncovered plot area
- g. In case of modification work to the existing stairs from the plot to the beach, the stairs shall be so designed to be entirely contained within the new plot boundary.
- h. In case of the use of reinforced concrete retaining walls, trees' setback can be decreased from originally required 3m into 1m from new beach plot limit.

Permitted Uses for Extended Plots



Option 1

Extending the rear garden at the same existing level to the new plot boundaries.



Option 2

Extend the plot with an infinity edge pool providing the visual effect of blending with the water. The rest of the retaining wall shall be cladded as Nakheel existing beach terraces in material, colour and design.

Option 3

In case of no change in level between the beach and the original plot, applicants can decide to simply extend the soft or hardscape of the garden up to the new plot limit.



Option 4

No change to the beach terrace.





10. Non-compliance & breaches

All work that is done or intended to be done without the proper permits is considered as non-compliance and in breach of the Design Guidelines.

Instances of non-compliance will be evaluated and dealt with depending on the type of constructed works. Villa owners will be notified about any non-compliant items to applicable villa design code. The villa owner shall receive a notification including (VSR) showing list of non-compliant items and required necessary action along with the way forward per each item. for clarifications or enquirers, please contact VSR@nakheel.com

Owners with major violations are liable to pay a noncompliance fee, that is subject to increase per month from the date that the last non-compliance report (VSR) sent until it is rectified. However, payment of non-compliance fees is applicable in case of removal or obtaining NOC for the non-compliant item(s).

For inquiries, consultation on the most convenient way of rectification and to get necessary approvals, where applicable, please contact the Planning Approvals team at planning.approvals@nakheel.com

11. Frequently Asked Questions (FAQs)



1. Is there any reason why my application would not be accepted?

Plot owners will not be able to apply for modifications if they have any outstanding service charge payments.

2. Who can make a Modification Submission?

Modification proposals can be submitted by:

- a. The property owner or POA holder
- b. The person holding the mortgage if the property is mortgaged with the lenders consent
- c. The tenant, with the landlord's consent, if the property is leased

In all cases, consultants and contractors can be appointed to act on their behalf with proof of ownership, as well as copies of clearance letters from lenders and/or landlords will be required, in order to proceed. These requirements are more fully explained online at https://onlineservices.nakheel.com/

3. How long will it take to issue a decision?

A notification email will be sent for the complete or incomplete submission.

If the submission is complete, the application will be registered and an NOC shall be expected within three working days from the date of registration after paying the applicable fees.

4. What happens if I include noncompliant modifications within my submission?

If it is discovered after notification of registration, that the submission contains proposals that breach

the design controls specified in this document, the submission will be returned. Depending on the nature of the proposed breaches, you may be advised to seek separate approval via the applicable procedure.

5. What is the Villa Status Report (VSR)?

It is free-of-charge online service that will allow property owners to check their property status against non-approved or non-compliant items. A clear and valid Villa Status Report is a prerequisite for resale NOC and villa extension applications. Property owners can apply for (VSR) using their username and password via Nakheel online services, under owner profile. Validity of VSR report is 30 calendar days from the date of issuance.

6. What happens if I modify my property without Nakheel's approval?

Villa owners are always encouraged to report any noncompliant items within their villas via Nakheel online services, under Villa status report (VSR) request, which is free-ofcharge. The VSR team will visit villa and generate a report to villa owner stating the non-compliant items(s) and the way forward per each item.

However, In case Nakheel team spotted a non-compliant item to applicable villa design code, the villa owner shall receive a notification including (VSR) showing list of non-compliant items and the required action along with the way forward per each item.

In all cases, remedial actions are always required to avoid noncompliance fee that will be subject to a monthly incremental charge of AED 1,000 from the date of the latest VSR date until the noncompliance is rectified.

7. Do I have any right to appeal?

The plot owner has the right to appeal for cases of unauthorised development, provided it is duly lodged in time. This is only applicable where the Review Board refuses to approve the

work retrospectively, and the plot owner is required to rectify the situation by removing the violation and returning the property to its original condition.

8. When can construction works commence after obtaining Nakheel's approval?

All Nakheel NOCs are valid for a period of six months from the date of issue. During this period, applicants must obtain Trakhees Modification Permit to commence work on site. If construction does not commence before the expiry of the Nakheel NOC, then applicants must either make a fresh modification submission or seek a revalidation of the expired approval (maximum two revalidations).

9. Is there a timeframe to complete the permitted works after obtaining required gate pass?

Upon issuance of authority Modification permit, the appointed contractor must apply for mobilization/ modification site access approval NOC via Nakheel online services, where a refundable security deposit AED 10,000 shall be deposited. The site access NOC will allow contractor to obtain the security gate pass. This gate pass will be issued with a specific time frame allowed to complete the work depending on the type of application and requested works. After that, the gate pass will be automatically blocked, and a penalty scheme will be applied on a daily basis if the site is not cleared. If work extension is required, then a gate pass renewal must be obtained.

10. Do approvals for plots get transferred to a new owner?

All NOCs issued to the plot owner do not get transferred automatically with the Title Deed to

a new owner. Unimplemented approvals shall be transferred through an application to the new owner.

11. How does Nakheel approval relate to authority requirements?

The building authority is responsible for issuing a Modification Permit for any modification work and no work can be done without obtaining an authority permit. However, the Authority requests Master Developer (Nakheel) consent, NOC and stamped drawings prior to the issuance of the Authority permit.

12. Am I allowed to repaint the facade and roof of my villa?

Yes, villa owners can paint their villas subject to respecting the existing colour scheme, as listed in section 8 (Modifications and additions that require NOCs, External Villa Painting). For garden villas, painting and/or modifications to the shared common wall and fence are not permitted.

13. How can I refund my security deposit?

To refund security deposit the followings are required:

- A Trakhees modification completion certificate (MCC) is required to ensure the work has been done as per the respective approvals and stamped drawings.
- ► A valid villa status report (VSR).



12. Contact us

For any enquiries regarding your villa at Palm Jumeirah, please get in touch with us on the contact details below.

For NOCs and modification-related enquiries, please contact:

Development Control and Planning Approvals (DCPA)
Nakheel Sales Office, Building 1
Email: planning.approvals@nakheel.com

For pre-application online meetings with the DCUP department, please follow the steps below:

- 1. Visit https://www.nakheel.com/online-meeting.html
- 2. Select Development Control and Urban Planning services
- 3. Select your preferred date and time
- 4. Provide your personal details
- 5. Provide additional information (subject/ plot no./ community name/ NOS ticket no. if any)
- 6. Book your appointment

Once the application is submitted, the applicant may communicate directly with the case reviewer using the online system and attach any supporting documents/ drawings.

For other community-related issues,

please contact:

Nakheel Community Management Tel: +971 800 NAKHEEL

Email: help@nakheelcommunities.com

PALIM JUMEIRAH

NAKHEEL